HOREDSMOKE Activity Kit

There are many colors that make up our world.

Learn about the different colors, find your own color, and create your own identity, just like Simone with these downloadable activities based on the empowering new picture book by Monique Fields with illustrations by Yesenia Moises!

Coloring Sheet

Use your favorite crayons or markers to color in this picture of Simone! What color do you think represents Honeysmoke?







Name the color

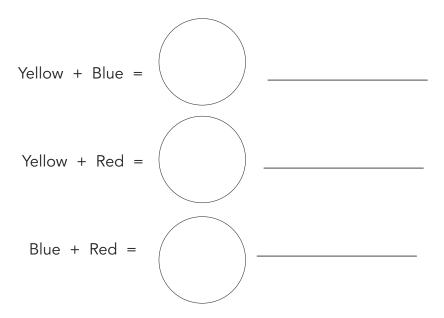
Simone knows that colors are words and words are colors. Match the colors on the left with the words on the right.



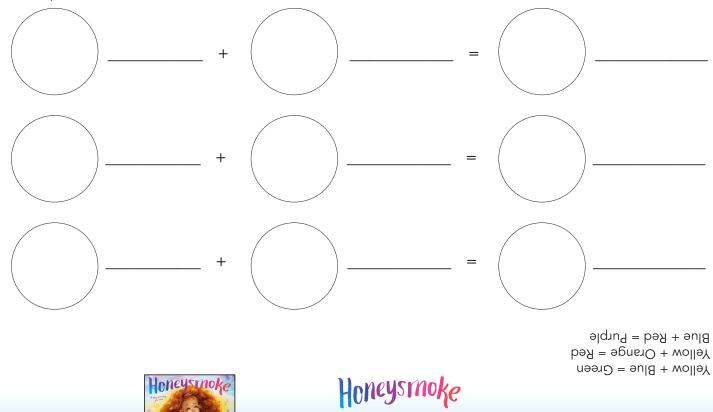


Create colors with color mixing


Simone created honeysmoke from the honey color of her mother's skin and the smoke color of her father skin. With a parent, guardian, or teacher, gather some color pencils, crayons, or paint and combine the colors listed below to see what colors they create.



Now pick a few colors to mix on your own and see what colors you create. Write the colors on the line.



HoneySmoke Coloring Sheet Use your favorite crayons or markers to color in this picture of Simone and her family!





Honeysmoke

Simone's color is Honeypmake . Find your color word:

Draw a picture of you and your family, coloring them with the colors that best represent who you are. Write your color word here:



Honeysmoke